Switches and Accessor CZK125A Emergency Switch



USES

Emergency switches is applicable for various electric motor car and another supporting, they are very safe and convenient.

CZK	<u>125A</u>	<u>-</u> _
1	2	3

- 1 Product type
- 2 Rated current
- 3 Other function codes: C: With transverse magnetic field; S: WIth auxiliary switch; T: Blown film; P: With

USE OF THE ENVIRONMENT ORDER INSTRUCTION Contact lead M10 tightening U.N.W. 350g ⇒9.0 appropriate fixing screw M5 tightening force ≯2.5 appropriate Package QTY. 50 PCS Ambient temperature -25~+70℃ Relative humidity +20℃ 98% Vibration freq. atthe fixed 3G, 1∼50Hz amplitude 0.5mm Concussion (60 \sim 100) time/minute. Altitude 2000m Installation direction Opening 25mm installation Random Mounting type International protection IP40

ORDER FORM DESCRIPTION

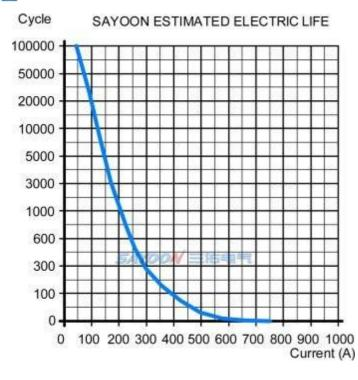
When ordering, please state the following: name, full model, whether with auxiliary contact, order quantity. For example: Switches and Accessories CZK125A 100pcs, indicating the load rated current 20MΩ, without auxiliary contact, default mounting bracket, 100pcs. Special voltage specification products, such as user needs can be special order.

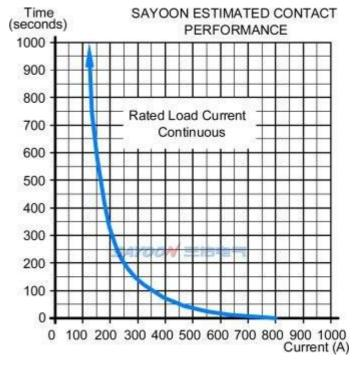
TECHNICAL PARAMETERS

(Version 2.36)

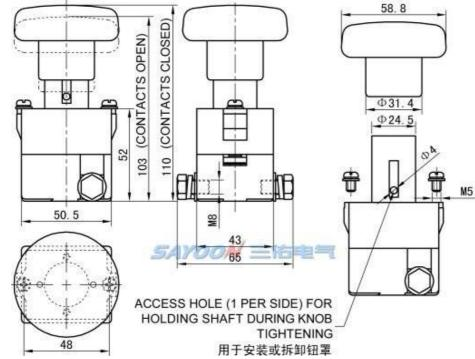
SAYOON Product Type	CZK125A
Rated voltage	12V,24V,36V,48V,60V,72V,84V,120V, etc.
Contact circuit rated load current (A)	125A
Typical voltage drop across contacts per 100A	≯40mV
Insulation Resistance	20ΜΩ
Electric strength to resist	50Hz/60Hz 1000VAC 1minute
Typical fault currents which can be ruptured	800A/5ms at 48V/DC
Electrical life	10,000 times
Mechanical life	20,000 times
Work specification	Continuous
Contact form	1 NC
Contact Material	Ag alloy
Auxiliary contact rated load (optional)	2A/48VDC, 5A/24VDC

LOAD CHARACTERISTIC CURVE

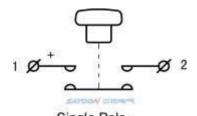




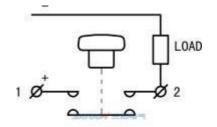
INSTALLATION DIAGRAM



WIRING DIAGRAM



Single Pole 1.2 Contact Terminal



Single Pole 1.2 Contact Terminal