# DC Contactor

## CZW100A DC Contactor



#### USES

This product have one normally open contact, for electric vehicles, telecommunication equipment, engineering machinery, car batteries, electric forklift trucks, trains, ships, electronic control systems such as uninterruptible power supply.

| CZW | <u>100A</u> | <u>-S</u> | <u>-C</u> | <u>-K</u> | <u>-M</u> | <u>- 🗆</u> | <u>/24V</u> |
|-----|-------------|-----------|-----------|-----------|-----------|------------|-------------|
| 1   | 2           | 3         | 4         | 5         | 6         | 7          | 8           |

- 1 Product type
- 2 Rated current
- 3 Auxiliary switch: None Without auxiliary switch; S With auxiliary switch
- 4 Magnetic blowouts
- 5 Megnetic holding structure: K Two joint magnetic retention(Single coil, Two joint self-locking); 2K Three joint magnetic retention(Double coil, Three joint self-locking)
- 6 Mounting bracket type: M Horizontal (default), 1L One vertical, 2L Two vertical, X Oblique, 1LW One vertical
- 7 Other function codes: I: With suppressor diode, R: With pre-charged resistance ,U: Increase rated current, CO: Continuous , IN: Intermittent
- 8 Coil rated voltage: 6V,12V,24V,36V,48V,60V,72V,84V,96V,120V,150V,220V etc.

| USE OF THE ENVI             | RONMENT  | ORDER INSTRUCTION           |   |  |
|-----------------------------|--|-----------------------------|---|--|
| Contact lead M8 tightening  | ≯9.0 appropriate                                   | U.N.W. (Includes Horizontal | 431g(-M)  |  |
| Coil lead-out torque (N.m)  | ⇒0.8 appropriate                                   | Package QTY.                | 60PCS   |  |
| Ambient temperature         | <b>-25~+70</b> ℃                                   |                             |   |  |
| Relative humidity           | +20℃ 98%   |                             |   |  |
| Vibration freq. atthe fixed | 3G, 1 $\sim$ 50Hz amplitude 0.5mm                  |                             |   |  |
| Concussion                  | (60 $\sim$ 100) time/minute $\sim$                 |                             |   |  |
| Altitude                    | 2000m  |                             |   |  |
| Installation direction      | Random   | Mounting bracket type       | M Horizontal (default), 1L One vertical,                        |  |
| International protection    | International protection IP40 (According IEC60947) |                             | 2L Two vertical, X Oblique, 1LW One vertical horizontal,2N Rear |  |

### ORDER FORM DESCRIPTION

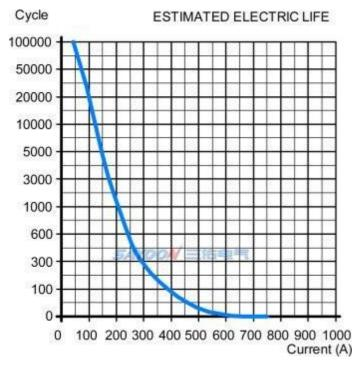
When ordering, please state the following: name, full model, control coil voltage specification, installation frame type, whether with auxiliary contact, order quantity. For example: DC Contactor CZW100A/24V 100pcs, indicating the load rated current 100A, without auxiliary contact, default mounting bracket, coil control voltage 24V purchase 100pcs. Special voltage specification products, such as user needs can be special order.

### TECHNICAL PARAMETERS

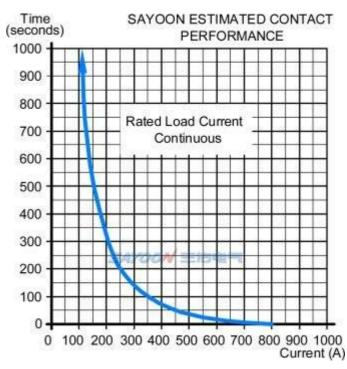
(Version 1.53)

| SAYOON Product Type   | CZW100A   |  |  |
|---|---|--|--|
| Contact form  | 1 NO  |  |  |
| Coil Rated voltage (DC V)   | 6V,12V,24V,36V,48V,60V,72V,84V,96V,120V,150V,220V |  |  |
| Contact voltage (DC V)  | ≤80V  |  |  |
| Rated load current of contact 48V circuit (DC-1)                  | 100A  |  |  |
| Typical voltage drop across contacts per 100A                     | ≯80mV   |  |  |
| The cooling pull-in voltage at (20±5) $^\circ\!\!\mathbb{C}$ (V)  | ⇒70%  |  |  |
| The cooling drop-out voltage at (20±5) $^\circ\!\!\mathbb{C}$ (V) | <b>≯35%,</b> ≮5%                                  |  |  |
| Working voltage range of $40^\circ\!\mathrm{C}$ coil              | 0.8-1.2Us   |  |  |
| Drop-out time (n/o contacts to open)                              | 25ms  |  |  |
| Pull-in time (n/o contacts to close)                              | 5ms   |  |  |
| Maximum bounce time for contact connection                        | 10ms  |  |  |
| Maximum bounce time for contact disconnection                     | 3ms   |  |  |
| Insulation resistance   | 20ΜΩ  |  |  |
| Electric strength to resist                                       | 50Hz/60Hz 1000VAC 1minute                         |  |  |
| Typical fault currents which can be ruptured                      | 800A/5ms at 48V DC                                |  |  |
| Coil power (W)  | 8-13  |  |  |
| Temperature rise of coil (K)                                      | ≤60   |  |  |
| Temperature rise on outgoing terminal (K)                         | ≤65   |  |  |
| Electrical life   | 20,000 times                                      |  |  |
| Mechanical life   | 300,000 times                                     |  |  |
| Work specification  | Continuous (default) or Intermittent              |  |  |

## LOAD CHARACTERISTIC CURVE





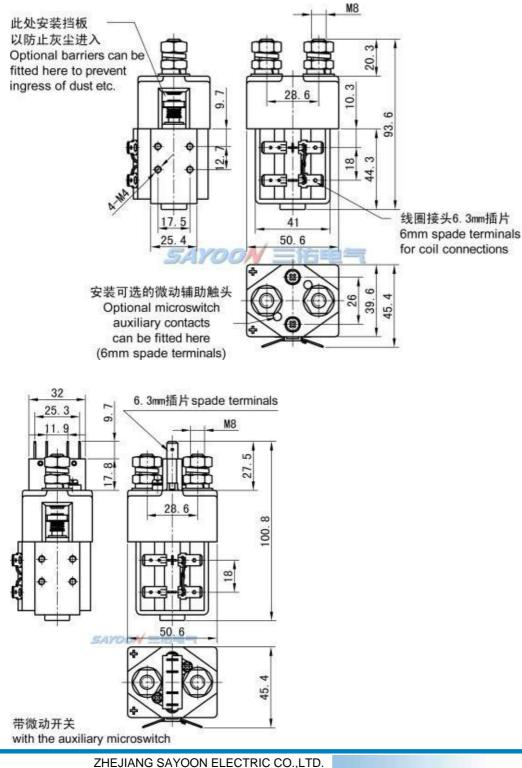


### OTHER TECHNICAL PARAMETERS

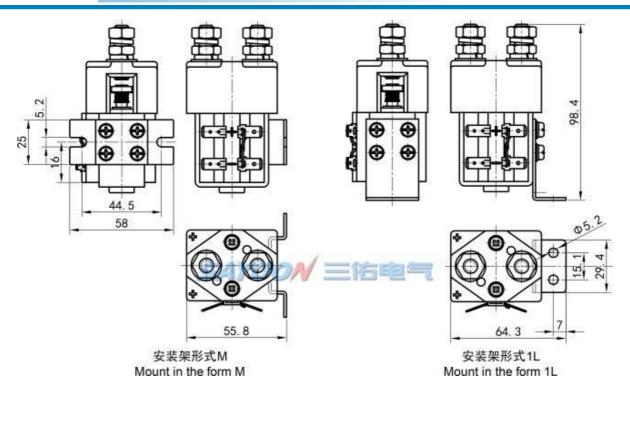
| Contact material                        | Ag alloy              |  |  |
|---|-----------------------|--|--|
| Load terminal type                      | M8 Screw              |  |  |
| Coil terminal type                      | 6.3mm spade terminals |  |  |
| Auxiliary contact rated load (optional) | 2A/48VDC, 5A/24VDC    |  |  |
| Testing organization certification      | CCC,CE,FCC            |  |  |

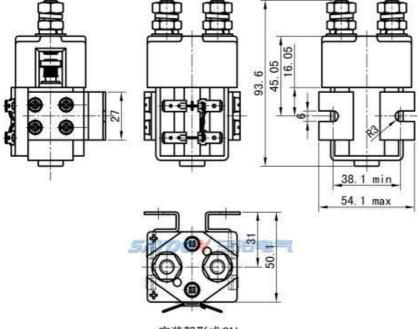
Note: As regarding to the different using environments of customers which requires different focus of the functions, and in order to improve the comprehensive properties of our products, sayoon may adjust the coil parameters, temperature rise and so on. The above parameters are for reference only, For details, please refer to the guidelines for selection and use of the SAYOON DC contactor.

#### **INSTALLATION DIAGRAM**

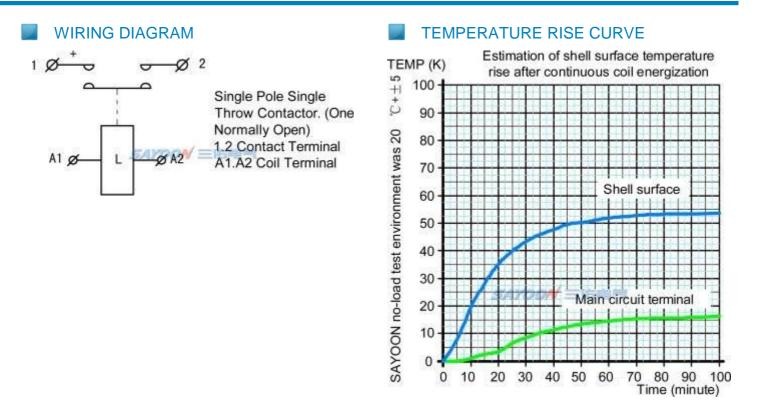


Tel:++86-577-62626292/62620707 Fax:++86-577-62620700 http://www.sayoon.com E-Mail: sayoon@sayoon.com





安装架形式2N Mount in the form 2N



### FEATURES

Suitable for electric forklift, battery cars, tractors, excavators, brick machine, cleaning vehicles, automotive air-conditioning, communication power supply, uninterruptible power supply, power supply switches such as electroplating electronic control system control circuit, has the advantages of small volume, large load capacity, long service life, easy maintenance and other characteristics, welcomed by users. The products in accordance with the standard of the JB2286-78, JB3974-85, YD / 585-92, YD / T512-92 requirements; the plant and related test unit test, meet the standard requirements, the user use for many years, the maximum to meet user needs, quality and reliable.