Magnetic Holdin CZW352A-K Magnetic Holding DC Contactor



USES

4

This product realizes zero power connection when working. It is suitable for 5G charging pile, telecommunication communication equipment, automation equipment, electric vehicle, energy-saving and environmental protection system, road traffic lighting system, programmable power supply and uninterrupted power supply equipment.

CZW	352A	<u>-K</u>	<u>-S</u>	<u>-</u> _	<u>-</u>	<u>/24V</u>	
1	2	3	4	5	6	7	
1	Product ty	ne ne					
2	Rated current:350A						
3	Megnetic holding structure: K Two joint magnetic retention(Single coil, Two joint self-locking); 2K Three joint magnetic retention(Double coil, Three joint self-locking)						

- Auxiliary switch: None Without auxiliary switch; S With auxiliary switch Mounting bracket type: 2L Two vertical(default), M Horizontal, 1L One vertical, 5
- 6
- Other function codes: I: With suppressor diode, R: With pre-charged resistance
- 7 Coil rated voltage: 6V,12V,24V,36V,48V,60V,72V,84V,120V,150V,220V etc.

ORDER FORM DESCRIPTION

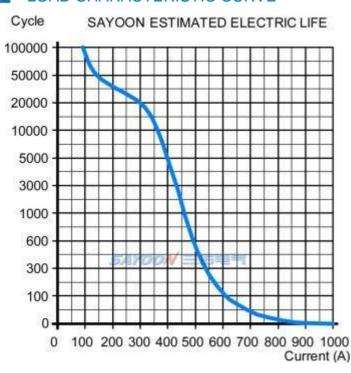
When ordering, please state the following: name, full model, control coil voltage specification, installation frame type, whether with auxiliary contact, order quantity. For example: Magnetic Holding DC Contactor CZW352A-K/24V 100pcs, indicating the load rated current 350A, without auxiliary contact, default mounting bracket, coil control voltage 24V purchase 100pcs. Special voltage specification products, such as user needs can be special order.

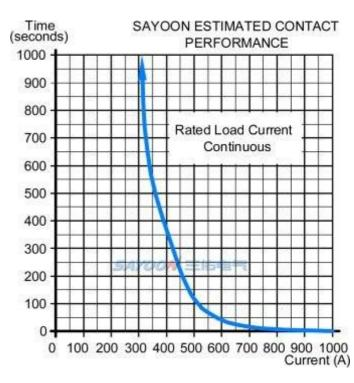
TECHNICAL PARAMETERS

(Version 1.63)

CZW352A-K
1 Circuit
6V,12V,24V,36V,48V,60V,72V,84V,120V,150V,220V etc.
≤80V
350A
≯80mV
≯80%
≯80%
0.8-1.2Us
200ms≤t≤1s
1 minute≤6 times
100ΜΩ
50Hz/60Hz 2200VAC 1minute
1500A/5ms at 48V DC
K Start: 15-50, Keep: 0
Normal temperature
≤65
10,000 times
300,000 times
Continuous
Ag alloy
2-M8 Screw

LOAD CHARACTERISTIC CURVE



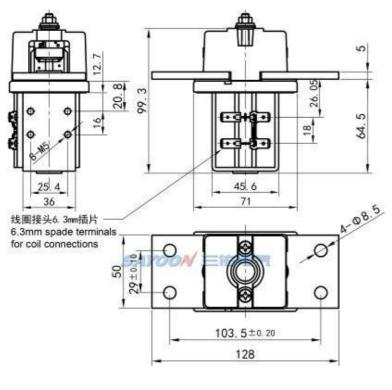


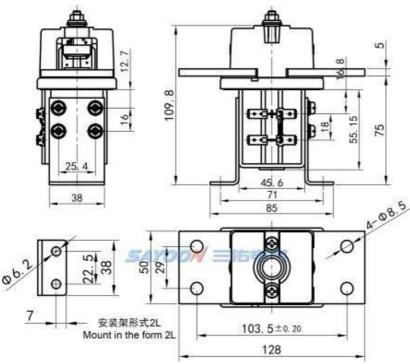
OTHER TECHNICAL PARAMETERS

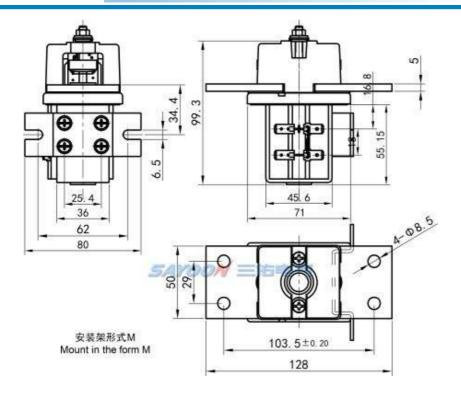
Coil terminal type	6.3mm spade terminals
Auxiliary contact rated load (optional)	2A/48VDC, 5A/24VDC

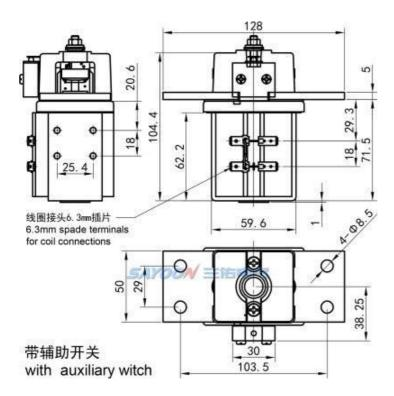
Note: As regarding to the different using environments of customers which requires different focus of the functions, and in order to improve the comprehensive properties of our products, sayoon may adjust the coil parameters, temperature rise and so on. The above parameters are for reference only, For details, please refer to the guidelines for selection and use of the SAYOON DC contactor.

INSTALLATION DIAGRAM



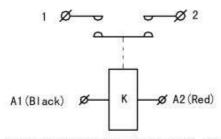








WIRING DIAGRAM



K Two Jiont Magnetic Retention(Two Jiont Self-locking)

1.2 Main Contact Terminal

A1(Black).A2(Red) Coil Terminal

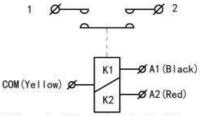
A1(Black) Connect the negative pole of the power supply + A2(Red) Connect the positive pole of the power supply .

1. 2 Main contact on.

A1(Black) Connect the positive pole of the power supply

A2(Red) Connect the negative pole of the power supply .

1. 2 Main contact disconnection.



2K Three Jiont Magnetic Retention(Three Jiont Self-locking)

1.2 Main Contact Terminal

A1(Black).COM(Yellow).A2(Red) Coil Terminal

Common positive electrode COM(Yellow) Connect the possive pole of the power supply , A1(Black)Connect the negative pole of the power supply , 1.2 Main contact on. COM(Yellow)Connect the positive pole of the power supply ,

 $A2 (Red) Connect the negative pole of the power supply , \ 1.2 \ Main contact disconnection. Public negative electrode: COM(Yellow) Connect the negative pole of the power supply , \ 1.2 \ Main contact disconnection. The power supply is a supply of the power supply and the power supply is a supply of the power supply of the$

A1(Black)Connect the positive pole of the power supply , 1, 2 Main contact disconnection.

COM/Yellow)Connect the negative pole of the power supply , A2(Red)Connect the positive pole of the power supply , 1.2 Main contact on.



FEATURES

Suitable for electric forklift, battery cars, tractors, excavators, brick machine, cleaning vehicles, automotive air-conditioning, communication power supply, uninterruptible power supply, power supply switches such as electroplating electronic control system control circuit, has the advantages of small volume, large load capacity, long service life, easy maintenance and other characteristics, welcomed by users. The products in accordance with the standard of the JB2286-78, JB3974-85, YD / 585-92, YD / T512-92 requirements; the plant and related test unit test, meet the standard requirements, the user use for many years, the maximum to meet user needs, quality and reliable.