DC Contactor

CZWB100A-2 DC Contactor



USES

This product have one normally open contact, for electric vehicles, telecommunication equipment, engineering machinery, car batteries, electric forklift trucks, trains, ships, electronic control systems such as uninterruptible power supply.

CZWB	<u>100A</u>	<u>-2</u>	<u>-S</u>	<u>-C</u>	<u>-M</u>	<u>-</u>	<u>/24V</u>
1	2	3	4	5	6	7	8

- 1 Product type
- 2 Rated current
- 3 Circuit structure: Double, four normally closed
- 4 Auxiliary switch: None Without auxiliary switch; S With auxiliary switch
- 5 Magnetic blowouts
- 6 Mounting bracket type: M Horizontal (default)
- 7 Other function codes: I: With suppressor diode, R: With pre-charged resistance ,CO: Continuous , IN:
- 8 Coil rated voltage: 6V,12V,24V,36V,48V,60V,72V,84V,120V,150V,220V etc.

USE OF THE ENVIRONMENT

ORDER INSTRUCTION

	Contact lead M8 tightening	≯9.0 appropriate	U.N.W.	872g
	Coil lead-out torque (N.m) ≯0.8 appropriate		Package QTY.	30 PCS
	Ambient temperature	-25~+70 ℃		
	Relative humidity +20°C 98% Vibration freq. atthe fixed 3G, 1∼50Hz amplitude 0.5mm Concussion (60∼100) time/minute √			
	Altitude	2000m		
	Installation direction Random		Mounting bracket type	M Horizontal (default)
	International protection	IP40 (According IEC60947)		

ORDER FORM DESCRIPTION

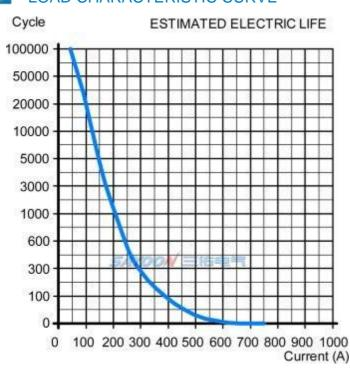
When ordering, please state the following: name, full model, control coil voltage specification, installation frame type, whether with auxiliary contact, order quantity. For example: DC Contactor CZWB100A-2/24V 100pcs, indicating the load rated current 100A, without auxiliary contact, default mounting bracket, coil control voltage 24V purchase 100pcs. Special voltage specification products, such as user needs can be special order.

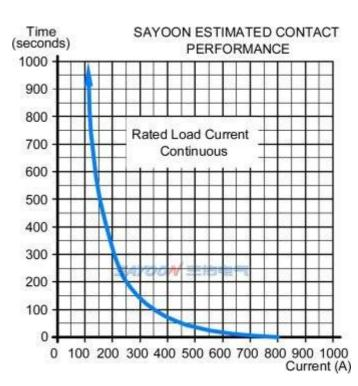
TECHNICAL PARAMETERS

(Version 1.55)

SAYOON Product Type	CZWB100A-2		
Contact form	2 NC		
Coil Rated voltage (DC V)	6V,12V,24V,36V,48V,60V,72V,84V,120V,150V,220V etc.		
Contact voltage (DC V)	≤80V		
Rated load current of contact 48V circuit (DC-1)	100A		
Typical voltage drop across contacts per 100A	≯80mV		
The cooling pull-in voltage at (20±5)℃ (V)	≯70%		
The cooling drop-out voltage at (20±5)℃ (V)	≯35%, ≮5%		
Working voltage range of 40°C coil	0.8-1.2Us		
Drop-out time (n/o contacts to open)	35ms		
Pull-in time (n/o contacts to close)	10ms		
Maximum bounce time for contact connection	10ms		
Maximum bounce time for contact disconnection	3ms		
Insulation resistance	20ΜΩ		
Electric strength to resist	50Hz/60Hz 1000VAC 1minute		
Typical fault currents which can be ruptured	800A/5ms at 48V DC		
Coil power (W)	14-23		
Temperature rise of coil (K)	≤80		
Temperature rise on outgoing terminal (K)	≤65		
Electrical life	20,000 times		
Mechanical life	300,000 times		
Work specification	Continuous or Intermittent(default)		

LOAD CHARACTERISTIC CURVE



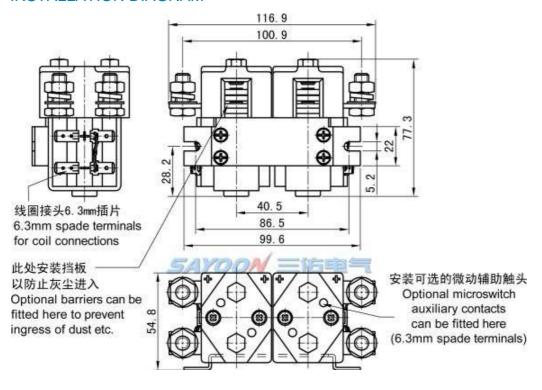


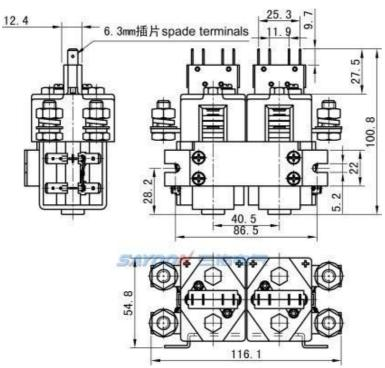
OTHER TECHNICAL PARAMETERS

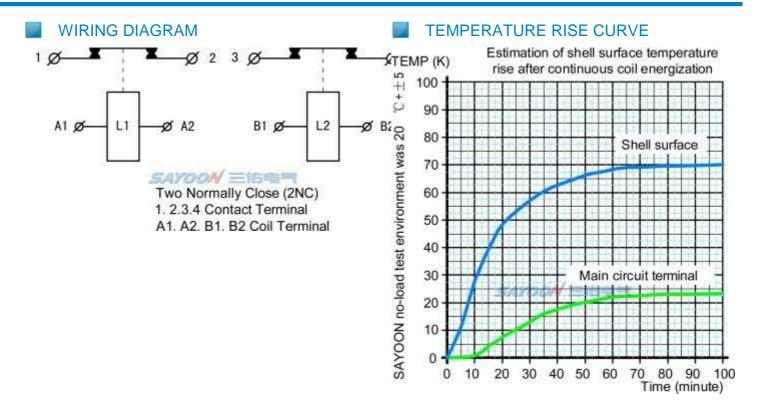
Contact material	Ag alloy	
Load terminal type	M8 Screw	
Coil terminal type	6.3mm spade terminals	
Auxiliary contact rated load (optional)	2A/48VDC, 5A/24VDC	
Testing organization certification	CE,FCC	

Note: As regarding to the different using environments of customers which requires different focus of the functions, and in order to improve the comprehensive properties of our products, sayoon may adjust the coil parameters, temperature rise and so on. The above parameters are for reference only, For details, please refer to the guidelines for selection and use of the SAYOON DC contactor.

I INSTALLATION DIAGRAM







FEATURES

Suitable for electric forklift, battery cars, tractors, excavators, brick machine, cleaning vehicles, automotive air-conditioning, communication power supply, uninterruptible power supply, power supply switches such as electroplating electronic control system control circuit, has the advantages of small volume, large load capacity, long service life, easy maintenance and other characteristics, welcomed by users. The products in accordance with the standard of the JB2286-78, JB3974-85, YD / 585-92, YD / T512-92 requirements; the plant and related test unit test, meet the standard requirements, the user use for many years, the maximum to meet user needs, quality and reliable.