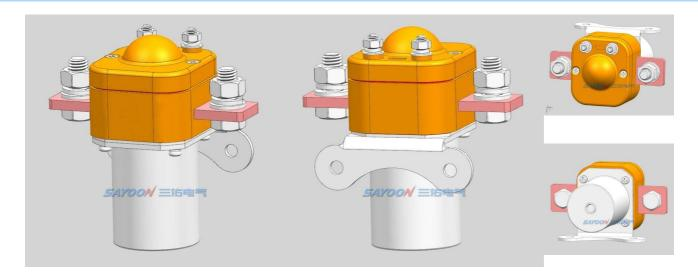
DC Contactor

JCC200A DC Contactor



USES

This product have one normally open contact, for electric vehicles, telecommunication equipment, engineering machinery, car batteries, electric forklift trucks, trains, ships, electronic control systems such as uninterruptible power supply.

I	<u>JCC</u> 1	200A 2	<u>-□</u> 3	<u>- 🗆</u> 4	<u>/□</u> 5			
	1	Product typ	e					
	2	Rated curre	ent					
	3 Mounting bracket type: M Horizontal (default)							
	4 Other function codes							
	5 Coil rated voltage: 6V,12V,24V,36V,48V,60V,72V,84V,120V,150V,220V etc.							
							ORDER INSTRUC	TION
Co	ntact lea	ad M8 tighteni	ng ≯9.	0 appropria	ate			
Coil le	ead M4 ti	ghtening torq	ue >1.	2 appropria	ate			
Ambient temperature			ure -25~	-25~+70 ℃				
Relative humidity			lity +20	+20℃ 98%				
V	Vibration freq. atthe fixed			3G, 1 \sim 50Hz amplitude 0.5mm				
	Concussion			(60 \sim 100) time/minute ,				
		Altitu	de 2000	Эm				
	Installation direction			Random			Mounting bracket type	M Horizontal (default)
	International Protection		on IP55	5 (Accordin	g IEC60947)			

ORDER FORM DESCRIPTION

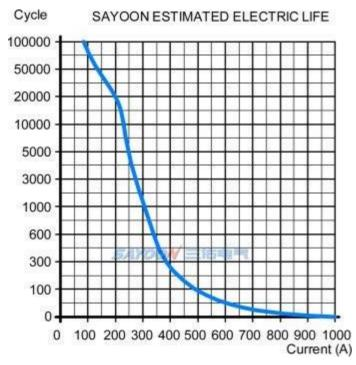
When ordering, please state the following: name, full model, control coil voltage specification, installation frame type, whether with auxiliary contact, order quantity. For example: DC Contactor JCC200A/24V 100pcs, indicating the load rated current 200A, without auxiliary contact, default mounting bracket, coil control voltage 24V purchase 100pcs. Special voltage specification products, such as user needs can be special order.

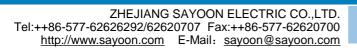
TECHNICAL PARAMETERS

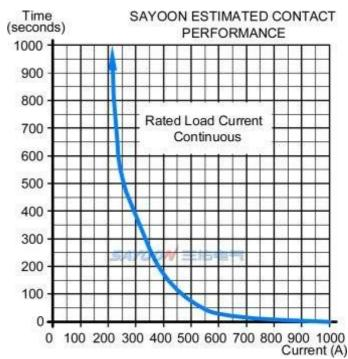
(Version 1.01)

SAYOON Product Type	JCC200A
Contact form	1 NO
Coil Rated voltage (DC V)	6V,12V,24V,36V,48V,60V,72V,84V,120V,150V,220V etc.
Contact voltage (DC V)	≤80V
Rated load current of contact 48V circuit (A)	200A
Typical voltage drop across contacts per 100A	≯80mV
The cooling pull-in voltage at (20±5) $^\circ\!\mathbb{C}$ (V)	≯70%
The cooling drop-out voltage at (20±5) $^\circ\!\!\mathbb{C}$ (V)	≯35%,≮5%
Working voltage range of $40^\circ\!C$ coil	0.8-1.2Us
Drop-out time (n/o contacts to open)	25ms
Pull-in time (n/o contacts to close)	12ms
Maximum bounce time for contact connection	10ms
Maximum bounce time for contact disconnection	3ms
Insulation resistance	20ΜΩ
Electric strength to resist	50Hz/60Hz 1000VAC 1minute
Typical fault currents which can be ruptured	1000A/5ms at 48V/DC
Coil power (W)	8-12
Temperature rise of coil (K)	≤60
Temperature rise on outgoing terminal (K)	≤65
Electrical life	20,000 times
Mechanical life	300,000 times
Work specification	Continuous

LOAD CHARACTERISTIC CURVE





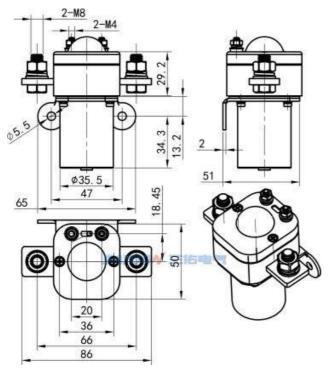


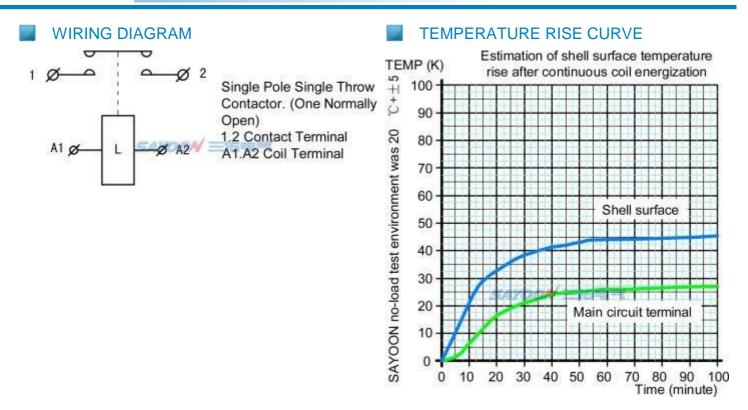
OTHER TECHNICAL PARAMETERS

Contact material	Ag alloy
Load terminal type	M8 Screw
Coil terminal type	M4 Screw
Auxiliary contact rated load (optional)	2A/48VDC, 5A/24VDC
Testing organization certification	

Note: As regarding to the different using environments of customers which requires different focus of the functions, and in order to improve the comprehensive properties of our products, sayoon may adjust the coil parameters, temperature rise and so on. The above parameters are for reference only, For details, please refer to the guidelines for selection and use of the SAYOON DC contactor.

INSTALLATION DIAGRAM





FEATURES

Suitable for electric forklift, battery cars, tractors, excavators, brick machine, cleaning vehicles, automotive air-conditioning, communication power supply, uninterruptible power supply, power supply switches such as electroplating electronic control system control circuit, has the advantages of small volume, large load capacity, long service life, easy maintenance and other characteristics, welcomed by users. The products in accordance with the standard of the JB2286-78, JB3974-85, YD / 585-92, YD / T512-92 requirements; the plant and related test unit test, meet the standard requirements, the user use for many years, the maximum to meet user needs, quality and reliable.