# DC Contactor

# QCC15-300A DC Contactor



## **USES**

The product has one normally open contact, which is suitable for electric control systems such as electric pump, oil pump, lifting coaming, construction machinery, crane and so on

QCC15	-300A	<u>-H</u>	<u>-W</u>	<u>/24V</u>
1	2	3	4	5

- 1 Product type
- 2 Rated current
- 3 Mounting bracket type: None H arc (default), M Horizontal
- 4 Coil outgoing mode: P: 6.3 insert, W: M5 screw
- 5 Coil rated voltage: 6V,12V,24V,36V,48V,60V,72V,84V,120V,150V,220V etc.

IP55 (According IEC60947)

#### USE OF THE ENVIRONMENT

	Contact lead M8 tightening	⇒9.0 appropriate	U.N.W.	585g
Coil lead M5 tightening torque		Screw≯0.8 appropriate, spade	Package QTY.	50 PCS
Ambient temperature		<b>-25~+70</b> ℃		
	Relative humidity	+20℃ 98%		
	Vibration freq. atthe fixed	3G, 1 $\sim$ 50Hz amplitude 0.5mm		
Concussion		(60 $\sim$ 100) time/minute $\varsigma$		
	Altitude	2000m		
	Installation direction	Random	Mounting bracket type	None - H arc (default), M

**ORDER INSTRUCTION** 

Horizontal

#### ORDER FORM DESCRIPTION

International Protection

When ordering, please state the following: name, full model, control coil voltage specification, installation frame type, whether with auxiliary contact, order quantity. For example: DC Contactor SDC15-300A/24V 100pcs, indicating the load rated current 300A, without auxiliary contact, default mounting bracket, coil control voltage 24V purchase 100pcs. Special voltage specification products, such as user needs can be special order.

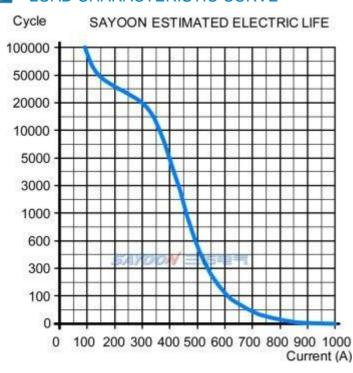


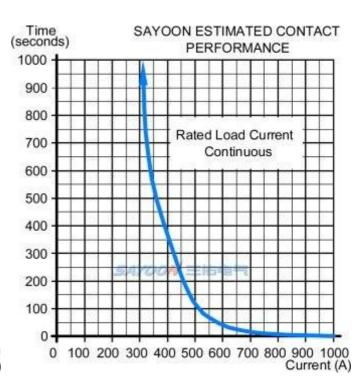
### **TECHNICAL PARAMETERS**

(Version 1.26)

SAYOON Product Type	QCC15-300A
Contact form	1 NO
Coil Rated voltage (DC V)	6V,12V,24V,36V,48V,60V,72V,84V,120V,150V,220V etc.
Contact voltage (DC V)	≤80V
Rated load current of contact 48V circuit (DC-1)	300A
Typical voltage drop across contacts per 100A	≯80mV
The cooling pull-in voltage at (20±5)°C (V)	≯70%
The cooling drop-out voltage at (20±5)℃ (V)	<b>≯35%,</b> ≮5%
Working voltage range of 40°C coil	0.8-1.2Us
Drop-out time (n/o contacts to open)	30ms
Pull-in time (n/o contacts to close)	5ms
Maximum bounce time for contact connection	10ms
Maximum bounce time for contact disconnection	3ms
Insulation Resistance	20ΜΩ
Electric strength to resist	50Hz/60Hz 1000VAC 1minute
Typical fault currents which can be ruptured	800A/5ms at 48V DC
Coil power (W)	IN: 18-30(default)/CO: 9-15
Temperature rise of coil (K)	≤80
Temperature rise on outgoing terminal (K)	≤65
Electrical life	20,000 times
Mechanical life	300,000 times
Work specification	Intermittent (default) or Continuous

# LOAD CHARACTERISTIC CURVE



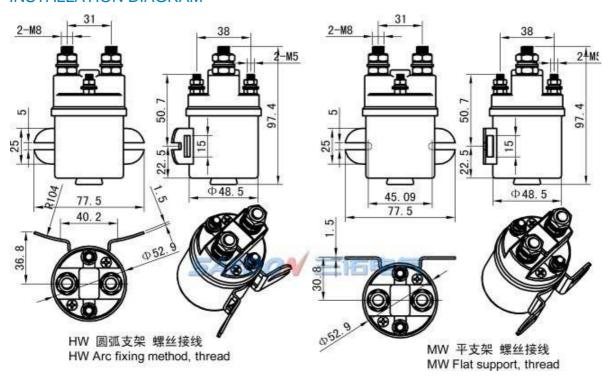


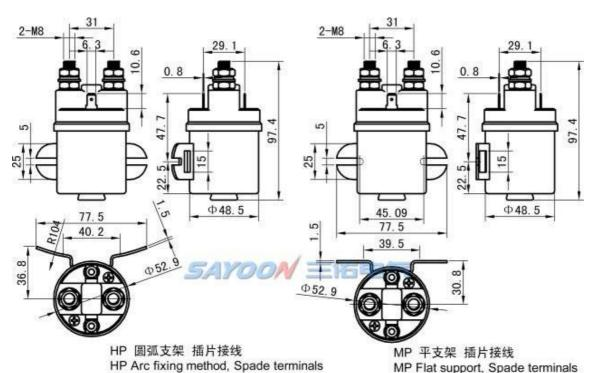
#### OTHER TECHNICAL PARAMETERS

Contact material	Ag alloy
Load terminal type	M8 Screw
Coil terminal type	M5 Screw or 6.3mm spade terminals
Testing organization certification	CE,FCC

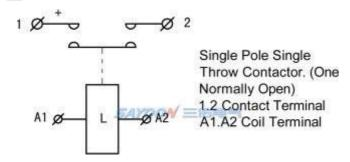
Note: As regarding to the different using environments of customers which requires different focus of the functions, and in order to improve the comprehensive properties of our products, sayoon may adjust the coil parameters, temperature rise and so on. The above parameters are for reference only, For details, please refer to the guidelines for selection and use of the SAYOON DC contactor.

## INSTALLATION DIAGRAM

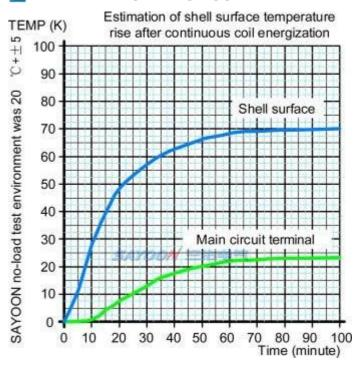




# WIRING DIAGRAM



### TEMPERATURE RISE CURVE



## FEATURES

Suitable for electric forklift, battery cars, tractors, excavators, brick machine, cleaning vehicles, automotive air-conditioning, communication power supply, uninterruptible power supply, power supply switches such as electroplating electronic control system control circuit, has the advantages of small volume, large load capacity, long service life, easy maintenance and other characteristics, welcomed by users. The products in accordance with the standard of the JB2286-78, JB3974-85, YD / 585-92, YD / T512-92 requirements; the plant and related test unit test, meet the standard requirements, the user use for many years, the maximum to meet user needs, quality and reliable.