# HV DC Contactor

# SEV50AD HV DC Contactor



### USES

The utility model has the advantages that the utility model is provided with one normally open contact, which is suitable for charging piles, electric four wheeled vehicles, new energy vehicles, energy saving and environmental protection systems, road traffic lighting systems, programmable power supply and uninterruptible power supply equipment.

<u>SEV</u>	<u>50</u>	<u>A</u>	D	<u>X</u>	L	<u>*</u>	<u>/12V</u>
1	2	3	4	5	6	7	8

- 1 Product type
- 2 Rated current
- 3 Circuit structure: A normally open; B normally closed
- 4 Coil type: D single coil; K Two joint magnetic retention(Single coil, Two joint self-locking); 2K Three joint magnetic retention(Double coil, Three joint self-locking)
- 5 Coil outgoing mode: X Wire (390mm); O Other
- 6 Mounting bracket type: L Vertical(default)
- 7 Other special functions: V with capacitive type load; N no polarity
- 8 Coil rated voltage: 6V,12V,24V,36V,48V,60V,72V,84V,120V,150V etc.

USE OF THE ENVI	RONMENT	ORDER INSTRUCTION				
Contact lead M5 tightening	⇒2.5 appropriate	U.N.W.	145g			
Coil lead mode	Wire dipping tin	Package QTY.	50PCS			
Ambient temperature	<b>-40~+85</b> ℃					
Relative humidity	+20℃ 98%					
Vibration freq. atthe fixed	3G, 1 $\sim$ 50Hz amplitude 0.5mm					
Concussion	(60 $\sim$ 100) time/minute 、					
Altitude	2000m					
Installation direction	Random	Mounting bracket type	L Vertical(default)			
International Protection	International Protection IP68					

### ORDER FORM DESCRIPTION

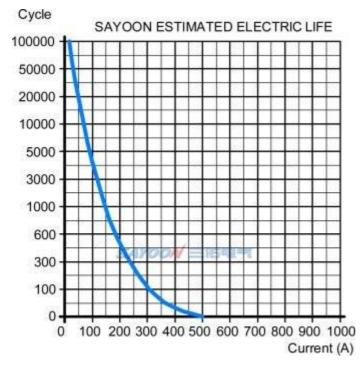
When ordering, please state the following: name, full model, control coil voltage specification, installation frame type, whether with auxiliary contact, order quantity. For example: HV DC Contactor SEV50AD-D-D/24V 100pcs, indicating the load rated current 50A, without auxiliary contact, default mounting bracket, coil control voltage 24V purchase 100pcs. Special voltage specification products, such as user needs can be special order.

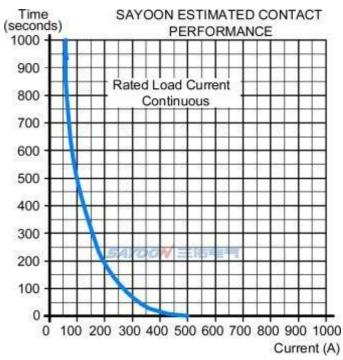
# TECHNICAL PARAMETERS

(Version 2.87)

SAYOON Product Type	SEV50AD			
Contact form	1 NO(SPST-NO) or 1NC(SPST-NC)			
Coil Rated voltage (DC V)	6V,12V,24V,36V,48V,60V,72V,84V,120V,150V etc.			
Contact voltage (DC V)	5-1000V			
Contact circuit rated load current (DC-1)	50A			
Typical voltage drop across contacts per 50A	≯80mV			
The cooling pull-in voltage at (20±5) $^\circ\!\!\mathbb{C}$ (V)	⇒70%			
The cooling drop-out voltage at (20±5) $^\circ\!\!\mathbb{C}$ (V)	⇒35%,≪5%			
Working voltage range of 40 °C coil	0.8-1.2Us			
Drop-out time (n/o contacts to open)	20ms			
Pull-in time (n/o contacts to close)	10ms			
Maximum bounce time for contact connection	10ms			
Maximum bounce time for contact disconnection	7ms			
Insulation Resistance	100ΜΩ			
Electric strength to resist	50Hz/60Hz 2200VAC 1minute			
Typical fault currents which can be ruptured	500A/5ms at 48V DC			
Coil power (W)	2-7			
Temperature rise of coil (K)	≤55			
Temperature rise on outgoing terminal (K)	≤65			
Electrical life	20,000 times			
Mechanical life	300,000 times			
Work specification	Continuous			
Contact material	Alloy			
Inrush time (max)	130ms			
Maximum switching current	400A 320VDC (more than once)			
Maximum switching power	130kW			
Load terminal type	M5 Screw			

### LOAD CHARACTERISTIC CURVE





# OTHER TECHNICAL PARAMETERS

#### Coil terminal type

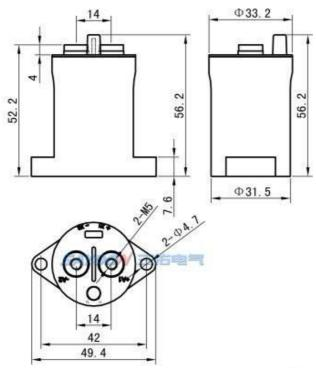
#### Testing organization certification

0.3 square silicone wire, 390mm long

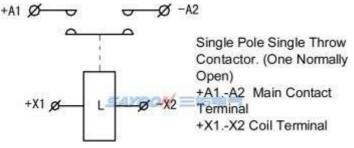
### CCC,CE,FCC,RoHS

Note:As regarding to the different using environments of customers which requires different focus of the functions, and in order to improve the comprehensive properties of our products, sayoon may adjust the coil parameters, temperature rise and so on. The above parameters are for reference only, For details, please refer to the guidelines for selection and use of the SAYOON DC contactor.

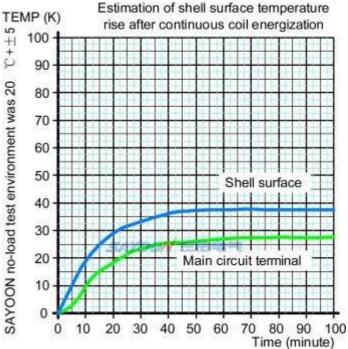
### INSTALLATION DIAGRAM



### WIRING DIAGRAM



### **TEMPERATURE RISE CURVE**



# FEATURES

Suitable for new energy electric vehicles, charging facilities, photovoltaic, wind power generation systems, automotive air conditioning, communication power, UPS, power and other electrical control circuit of the switch control, with small size, large load capacity, no spark, long service life, maintenance simple and other characteristics, by users. 1 DC high voltage power: the product cavity filled with rare mixed gas, arc cooling capacity, 2 control load capacity: with 30A-1000A, working voltage range of 5-1000VDC load capacity; 3 safety: insulation structure, can be in flammable or hazardous environment work, coil and contacts will not oxidation and pollution; 4, compared with similar products small size, light weight, power consumption. The product in accordance with the standard JB2286-78, JB3974-85, YD / 585-92, YD / T512-92 requirements; after the factory and relevant test unit test, meet the requirements of the standard specification, users use for many years, maximum to meet user needs, quality and reliable.