Magnetic HoldingSU1-80A-K-Magnetic Holding DC Contactor



USES

This product realizes zero power connection when working. It is suitable for 5G charging pile, telecommunication communication equipment, automation equipment, electric vehicle, energy-saving and environmental protection system, road traffic lighting system, programmable power supply and uninterrupted power supply equipment.

SU1	80A	<u>-K</u>	<u>-S</u>	<u>-C</u>	<u>/24V</u>
1	2	3	4	5	6

- 1 Product type
- 2 Rated current
- 3 Megnetic holding structure: K Two joint magnetic retention(Single coil, Two joint self-locking); 2K Three joint magnetic retention(Double coil, Three joint self-locking)
- 4 Auxiliary switch
- 5 Magnetic blowouts
- 6 Coil rated voltage: 6V,12V,24V,36V,48V,60V,72V,84V,120V,150V etc.

USE OF THE ENVIRONMENT

-40~+70℃
+20℃ 98%
3G, 1 \sim 50Hz amplitude 0.5mm
(60 \sim 100) time/minute \sim
2000m
Random
IP60 (According IEC60947)

	 		10-10-1
-	 1 C 1	VIC.)	JCTION
		10.5 1 R 1	

U.N.W. (Includes Horizontal	190g

Mounting bracket type PCB plug-in,M4 fixed again

ORDER FORM DESCRIPTION

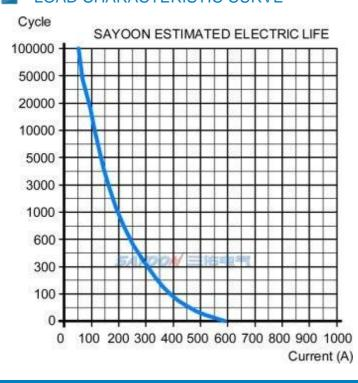
When ordering, please state the following: name, full model, control coil voltage specification, installation frame type, whether with auxiliary contact, order quantity. For example: Magnetic Holding DC Contactor SU1-80A-K/24V 100pcs, indicating the load rated current 80A, without auxiliary contact, default mounting bracket, coil control voltage 24V purchase 100pcs. Special voltage specification products, such as user needs can be special order.

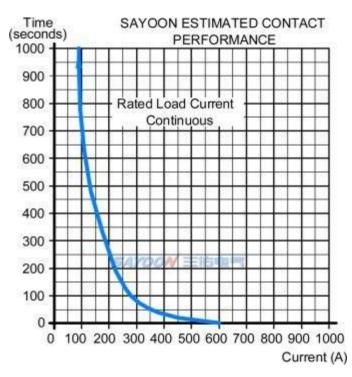
TECHNICAL PARAMETERS

(Version 1.32)

SAYOON Product Type	SU1-80A-K
Contact form	1 Circuit
Coil Rated voltage (DC V)	6V,12V,24V,36V,48V,60V,72V,84V,120V,150V etc.
Contact voltage (DC V)	≤80V
Rated load current of contact 48V circuit (DC-1)	80A
Typical voltage drop across contacts per 80A	≯80mV
The cooling pull-in voltage at (20±5)°C (V)	≯80%
The cooling drop-out voltage at (20±5) $^{\circ}\mathbb{C}$ (V)	≯80%
Working voltage range of 40°C coil	0.8-1.2Us
Pulse dration	200ms≤t≤1s
Operating frequency(square wave)	1 minute≤6 times
Insulation Resistance	100ΜΩ
Electric strength to resist	50Hz/60Hz 2200VAC 1minute
Typical fault currents which can be ruptured	600A/5ms at 48V DC
Coil power (W)	K Start: 5-10, Keep: 0
Temperature rise of coil (K)	Normal temperature
Temperature rise on outgoing terminal (K)	≤65
Electrical life	10,000 times
Mechanical life	300,000 times
Work specification	Continuous
Contact material	Ag alloy
Load terminal type	PCB welding

LOAD CHARACTERISTIC CURVE



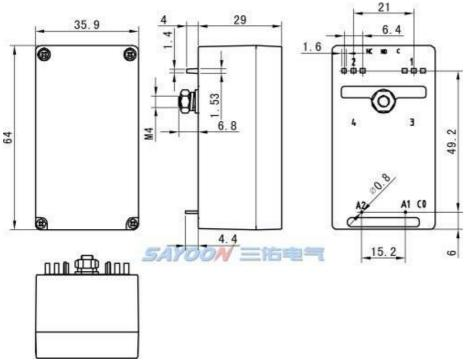


OTHER TECHNICAL PARAMETERS

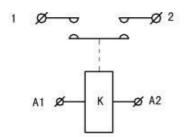
Coil terminal type	PCB welding
Auxiliary contact rated load (optional)	2A/48VDC, 5A/24VDC

Note: As regarding to the different using environments of customers which requires different focus of the functions, and in order to improve the comprehensive properties of our products, sayoon may adjust the coil parameters, temperature rise and so on. The above parameters are for reference only, For details, please refer to the guidelines for selection and use of the SAYOON DC contactor.

INSTALLATION DIAGRAM



WIRING DIAGRAM



K Two Jiont Magnetic Retention(Two Jiont Self-locking)

1.2 Main Contact Terminal

A1.A2 Coil Terminal OON = 15-11-1

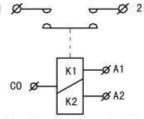
A1Connect the negative pole of the power supply A2Connect the positive pole of the power supply .

1和2 Main contact on.

A1Connect the positive pole of the power supply .

A2. Connect the negative pole of the power supply a

1和2 Main contact disconnection.



2K Three Jiont Magnetic Retention(Three Jiont Self-locking)

1.2 Main Contact Terminal

A1.CO.A2 Coil Terminal V

COMConnect the positive pole of the power supply , A1Connect the negative pole of the power supply ,

1 ₹0.2 Main contaction. CO Connect the positive pole of the power supply →

A2 Connect the negative pole of the power supply . 1 ₹0.2 Main contact disconnection



FEATURES

Suitable for electric forklift, battery cars, tractors, excavators, brick machine, cleaning vehicles, automotive air-conditioning, communication power supply, uninterruptible power supply, power supply switches such as electroplating electronic control system control circuit, has the advantages of small volume, large load capacity, long service life, easy maintenance and other characteristics, welcomed by users. The products in accordance with the standard of the JB2286-78, JB3974-85, YD / 585-92, YD / T512-92 requirements; the plant and related test unit test, meet the standard requirements, the user use for many years, the maximum to meet user needs, quality and reliable.