# DC Contactor

## SW80P DC Contactor



### **USES**

This product have one normally open contact, It is suitable for electric control system, such as electric pump, telecommunication equipment, construction machinery, battery vehicle, crane, train, ship, uninterrupted power supply, etc.

SW80P	<u>- D</u>	<u>- D</u>	/24V
1	2	3	4

- 1 Product type
- 2 Other function codes
- 3 Working system: CO Continuous; INT Intermittent
- 4 Coil rated voltage: 6V,12V,24V,36V,48V,60V,72V,84V,120V,150V,220V etc.

#### USE OF THE ENVIRONMENT

#### ORDER INSTRUCTION

Contact lead M8 tightening	≯9.0 appropriate	U.N.W. (Includes Horizontal	431g(-M)
Coil lead-out torque (N.m)	Screw≯0.8 appropriate, spade		
Ambient temperature	-25~+70℃		
Relative humidity	+20℃ 98%		
Vibration freq. atthe fixed	3G, 1 $\sim$ 50Hz amplitude 0.5mm		
Concussion	(60 $\sim$ 100) time/minute $\sim$		
Altitude	2000m		
Installation direction	Random	Mounting bracket type	M Horizontal(default), X slant , 1L One
International protection	IP50 (According IEC60947)		vertical, 2L Two vertical, 2N Rear, 2K

#### ORDER FORM DESCRIPTION

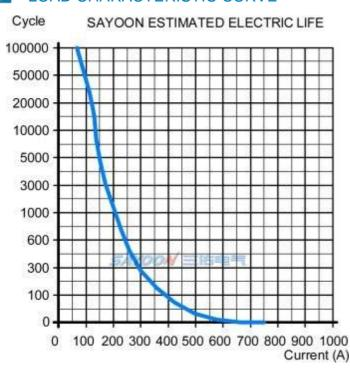
When ordering, please state the following: name, full model, control coil voltage specification, installation frame type, whether with auxiliary contact, order quantity. For example: DC Contactor CZWP100A/24V 100pcs, indicating the load rated current 100A, without auxiliary contact, default mounting bracket, coil control voltage 24V purchase 100pcs. Special voltage specification products, such as user needs can be special order.

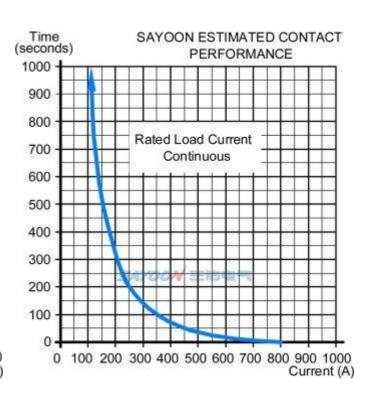
#### TECHNICAL PARAMETERS

(Version 1.37)

SAYOON Product Type	SW80P	
Contact form	1 NO	
Coil Rated voltage (DC V)	6V,12V,24V,36V,48V,60V,72V,84V,120V,150V,220V etc.	
Contact voltage (DC V)	≤80V	
Rated load current of contact 48V circuit (DC-1)	125A	
Typical voltage drop across contacts per 100A	≯80mV	
The cooling pull-in voltage at (20±5)°C (V)	≯70%	
The cooling drop-out voltage at (20±5)℃ (V)	<b>≯35%,</b> ≮5%	
Working voltage range of 40°C coil	0.8-1.2Us	
Drop-out time (n/o contacts to open)	40ms	
Pull-in time (n/o contacts to close)	12ms	
Maximum bounce time for contact connection	10ms	
Maximum bounce time for contact disconnection	3ms	
Insulation resistance	20ΜΩ	
Electric strength to resist	50Hz/60Hz 1000VAC 1minute	
Typical fault currents which can be ruptured	800A/5ms at 48V DC	
Coil power (W)	8-25	
Temperature rise of coil (K)	≤60	
Temperature rise on outgoing terminal (K)	≤65	
Electrical life	20,000 times	
Mechanical life	300,000 times	
Work specification	Continuous (default) or Intermittent	

#### LOAD CHARACTERISTIC CURVE



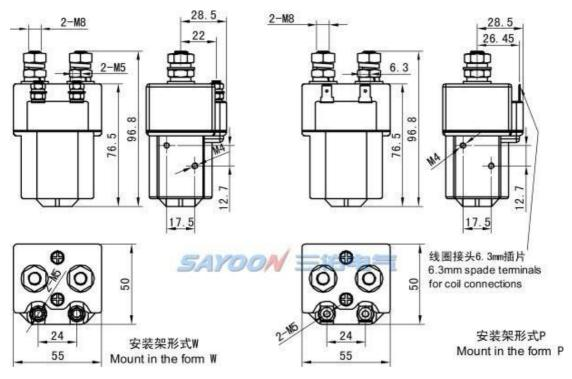


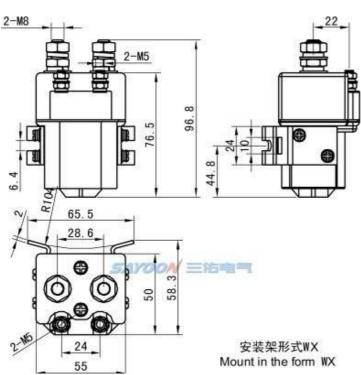
# OTHER TECHNICAL PARAMETERS

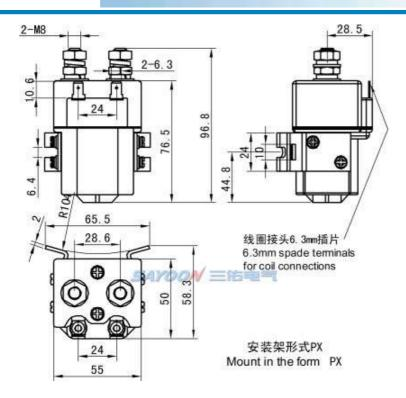
Contact material	Ag alloy	
Load terminal type	M8 Screw	
Coil terminal type	M5 Screw or 6.3mm spade terminals	
Auxiliary contact rated load (optional)	2A/48VDC, 5A/24VDC	
Testing organization certification	CCC,CE,FCC	

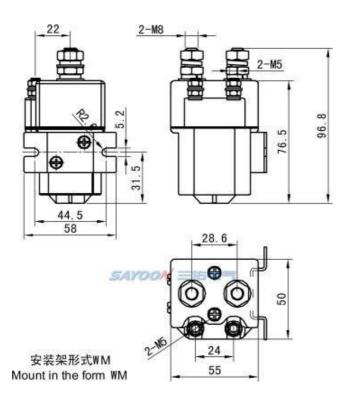
Note: As regarding to the different using environments of customers which requires different focus of the functions, and in order to improve the comprehensive properties of our products, sayoon may adjust the coil parameters, temperature rise and so on. The above parameters are for reference only, For details, please refer to the guidelines for selection and use of the SAYOON DC contactor.

#### INSTALLATION DIAGRAM

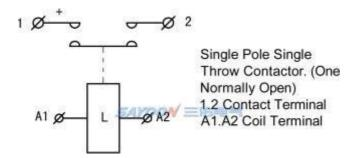




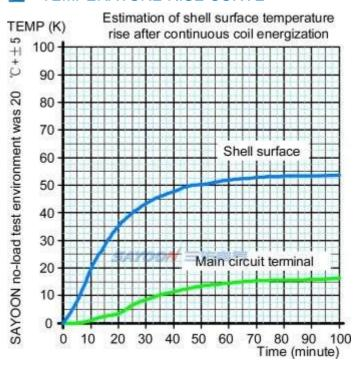




#### WIRING DIAGRAM



#### TEMPERATURE RISE CURVE



## FEATURES

Suitable for electric forklift, battery cars, tractors, excavators, brick machine, cleaning vehicles, automotive air-conditioning, communication power supply, uninterruptible power supply, power supply switches such as electroplating electronic control system control circuit, has the advantages of small volume, large load capacity, long service life, easy maintenance and other characteristics, welcomed by users. The products in accordance with the standard of the JB2286-78, JB3974-85, YD / 585-92, YD / T512-92 requirements; the plant and related test unit test, meet the standard requirements, the user use for many years, the maximum to meet user needs, quality and reliable.