# **DC** Contactor

## SZJB200A-D DC Contactor



## **USES**

This product have one normally close contact, for electric vehicles, telecommunication equipment, engineering machinery, car batteries, electric forklift trucks, trains, ships, electronic control systems such as uninterruptible power supply.

SZJB	<u>200A</u>	<u>-D</u>	<u>-S</u>	<u>-</u>	<u>-D</u>	<u>/24V</u>
1	2	3	4	5	6	7

- 1 Product type
- 2 Rated current
- 3 Coil type
- 4 Auxiliary switch: None Without auxiliary switch; S With auxiliary switch
- Mounting bracket type: None M Horizontal (default), E Level Embedded, X Oblique, L (N) Vertical, E1 Level embedded single direction
- 6 Other function codes
- 7 Coil rated voltage: 6V,12V,24V,36V,48V,60V,72V,84V,120V,150V,220V etc.

#### USE OF THE ENVIRONMENT

I ODDED	INICTOL	ICTION
ORDER	1140 I K L	ハテトルカス

Contact lead M8 tightening	≯9.0 appropriate	U.N.W.	530g
Coil lead M4 tightening torque	≯1.2 appropriate	Package QTY.	50PCS
Ambient temperature	<b>-25~+70</b> ℃		
Relative humidity	+20℃ 98%		
Vibration freq. atthe fixed	3G, 1∼50Hz amplitude 0.5mm		
Concussion	(60∼100) time/minute 、		
Altitude	2000m		
Installation direction	Random	Mounting bracket type	None - M Horizontal (default), E Level
International Protection IP40 (According IEC60947)			Embedded, X Oblique, L (N) Vertical, E1  Level embedded single direction

#### ORDER FORM DESCRIPTION

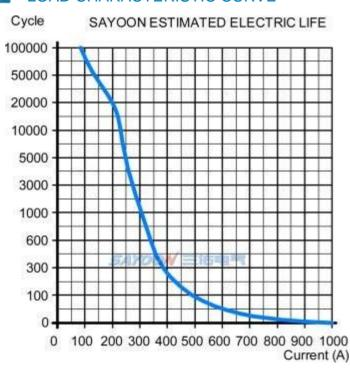
When ordering, please state the following: name, full model, control coil voltage specification, installation frame type, whether with auxiliary contact, order quantity. For example: DC Contactor SZJB200A-D/24V 100pcs, indicating the load rated current 200A, without auxiliary contact, default mounting bracket, coil control voltage 24V purchase 100pcs. Special voltage specification products, such as user needs can be special order.

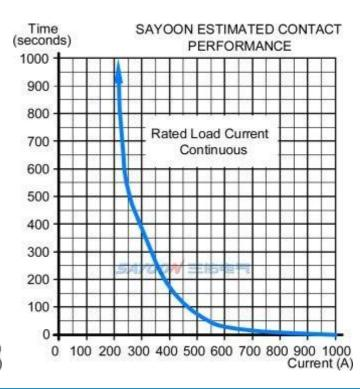
## TECHNICAL PARAMETERS

(Version 1.73)

SAYOON Product Type	SZJB200A-D		
Contact form	1 NC		
Coil Rated voltage (DC V)	6V,12V,24V,36V,48V,60V,72V,84V,120V,150V,220V etc.		
Contact voltage (DC V)	≤80V		
Rated load current of contact 48V circuit (DC-1)	200A		
Typical voltage drop across contacts per 100A	≯80mV		
The cooling pull-in voltage at (20±5)℃ (V)	≯70%		
The cooling drop-out voltage at (20±5)℃ (V)	>35%,≮5%		
Working voltage range of 40°C coil	0.8-1.2Us		
Drop-out time (n/o contacts to open)	10ms		
Pull-in time (n/o contacts to close)	20ms		
Maximum bounce time for contact connection	10ms		
Maximum bounce time for contact disconnection	3ms		
Insulation resistance	20ΜΩ		
Electric strength to resist	50Hz/60Hz 1000VAC 1minute		
Typical fault currents which can be ruptured	1000A/5ms at 48V/DC		
Coil power (W)	7-15		
Temperature rise of coil (K)	≤80		
Temperature rise on outgoing terminal (K)	≤65		
Electrical life	20,000 times		
Mechanical life	300,000 times		
Work specification	Continuous		

### LOAD CHARACTERISTIC CURVE



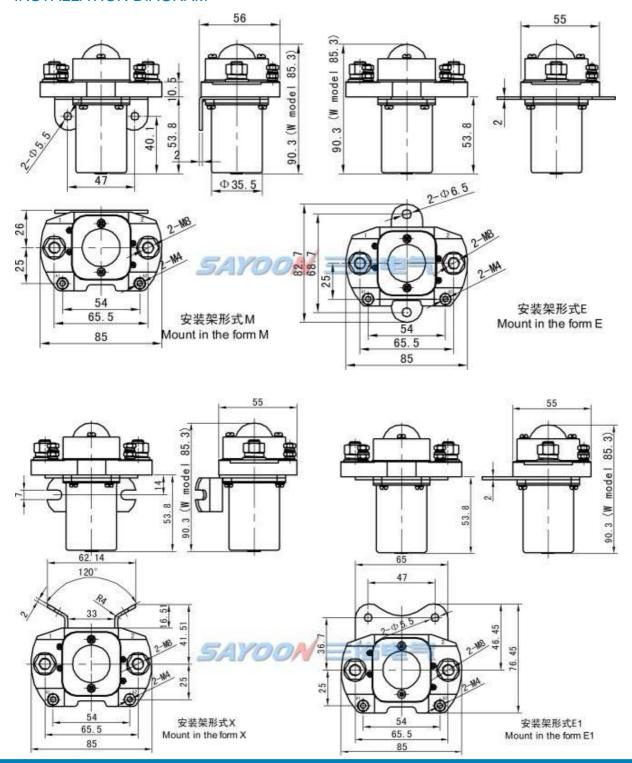


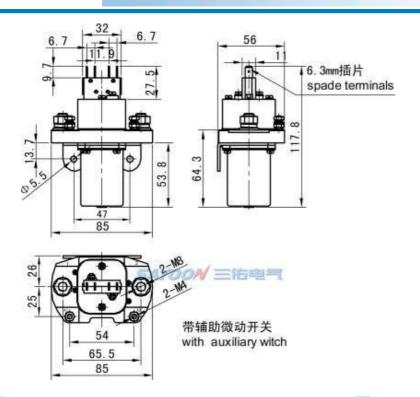
### OTHER TECHNICAL PARAMETERS

Contact material	Ag alloy	
Load terminal type	M8 Screw	
Coil terminal type	M4 Screw	
Auxiliary contact rated load (optional)	2A/48VDC, 5A/24VDC, 1NO 1NC	
Testing organization certification	CE,FCC,RoHS	

Note: As regarding to the different using environments of customers which requires different focus of the functions, and in order to improve the comprehensive properties of our products, sayoon may adjust the coil parameters, temperature rise and so on. The above parameters are for reference only, For details, please refer to the guidelines for selection and use of the SAYOON DC contactor.

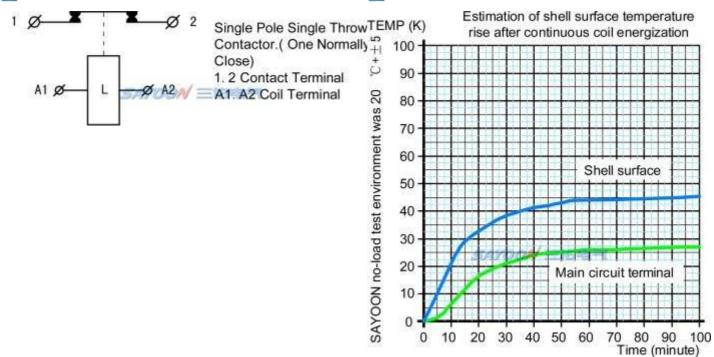
#### INSTALLATION DIAGRAM





### WIRING DIAGRAM

## ■ TEMPERATURE RISE CURVE







#### **FEATURES**

Suitable for electric forklift, battery cars, tractors, excavators, brick machine, cleaning vehicles, automotive air-conditioning, communication power supply, uninterruptible power supply, power supply switches such as electroplating electronic control system control circuit, has the advantages of small volume, large load capacity, long service life, easy maintenance and other characteristics, welcomed by users. The products in accordance with the standard of the JB2286-78, JB3974-85, YD / 585-92, YD / T512-92 requirements; the plant and related test unit test, meet the standard requirements, the user use for many years, the maximum to meet user needs, quality and reliable.