## DC Contactor

# ZJQ3\_ DC Contactor



#### USES

This product have a switching phase contacts, for using in DC circuits and can be powered with battery of recitified power. They perform power switching funcition for power switching operations of traction drives as well as pump motor and other electric vehicles.

<u>ZJQ3</u> 1	□ 2	<u>-□</u> 3		
1	Product type: 2NO 2NC 150A Positive and negative conversion			
0		valtara		

ORDER INSTRUCTION

- 2 Coil rated voltage: 6V,12V,24V,36V,48V,60V,72V,84V,120V,150V,220V etc.
- 3 Working system: CO Continuous; INT Intermittent

## USE OF THE ENVIRONMENT

Contact lead M8 tightening	≯9.0 appropriate	U.N.W.	3181g
Coil lead M4 tightening torque	>1.2 appropriate	Package QTY.	10 PCS
Ambient temperature	<b>-25~+70</b> ℃		
Relative humidity	+20℃ 98%		
Vibration freq. atthe fixed	3G, 1 $\sim$ 50Hz amplitude 0.5mm		
Concussion	(60 $\sim$ 100) time/minute $\sim$		
Altitude	2000m		
Installation direction	Random	Mounting bracket type	Vertical
International protection	IP40 (According IEC60947)		

#### ORDER FORM DESCRIPTION

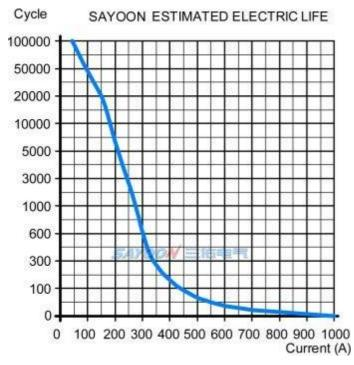
When ordering, please state the following: name, full model, control coil voltage specification, installation frame type, whether with auxiliary contact, order quantity. For example: DC Contactor CZQH150A-2T/24V 100pcs, indicating the load rated current 150A, without auxiliary contact, default mounting bracket, coil control voltage 24V purchase 100pcs. Special voltage specification products, such as user needs can be special order.

## TECHNICAL PARAMETERS

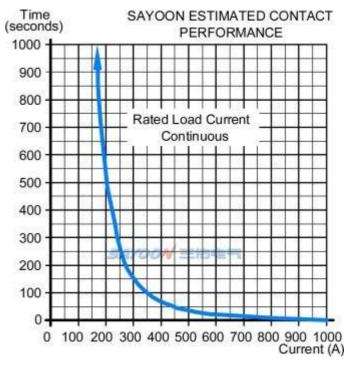
(Version 1.38)

SAYOON Product Type	ZJQ3_	
Contact form	Convert the two groups (DPDT)	
Coil Rated voltage (DC V)	6V,12V,24V,36V,48V,60V,72V,84V,120V,150V,220V etc.	
Contact voltage (DC V)	≤80V	
Rated load current of contact 48V circuit (DC-1)	150A	
Typical voltage drop across contacts per 100A	≯80mV	
The cooling pull-in voltage at (20±5) $^\circ\!\!\mathbb{C}$ (V)	≯70%	
The cooling drop-out voltage at (20±5) $^\circ\!\!\mathbb{C}$ (V)	⇒35%,≮5%	
Working voltage range of 40 $^\circ\!\!{\rm C}$ coil	0.8-1.2Us	
Drop-out time (n/o contacts to open)	30ms	
Pull-in time (n/o contacts to close)	6ms	
Maximum bounce time for contact connection	10ms	
Maximum bounce time for contact disconnection	3ms	
Insulation resistance	20ΜΩ	
Electric strength to resist	50Hz/60Hz 1000VAC 1minute	
Typical fault currents which can be ruptured	1000A/5ms at 48V/DC	
Coil power (W)	30-50	
Temperature rise of coil (K)	≤80	
Temperature rise on outgoing terminal (K)	≤65	
Electrical life	20,000 times	
Mechanical life	300,000 times	
Work specification	Continuous or Intermittent	

## LOAD CHARACTERISTIC CURVE





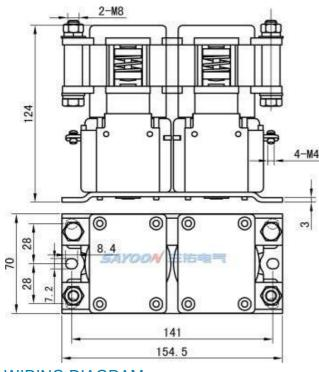


## OTHER TECHNICAL PARAMETERS

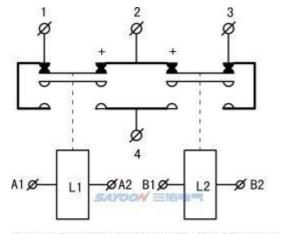
Contact material	Ag alloy
Load terminal type	M8 Screw
Coil terminal type	M4 Screw
Testing organization certification	CE,FCC

Note: As regarding to the different using environments of customers which requires different focus of the functions, and in order to improve the comprehensive properties of our products, sayoon may adjust the coil parameters, temperature rise and so on. The above parameters are for reference only, For details, please refer to the guidelines for selection and use of the SAYOON DC contactor.

### INSTALLATION DIAGRAM

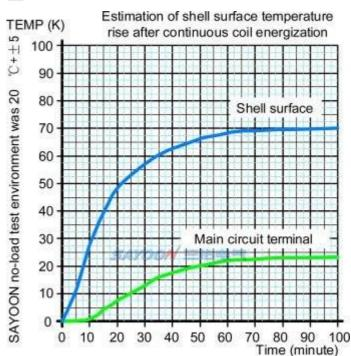


## WIRING DIAGRAM



Paired Single Pole Double Throw Contactor. 1.2.3.4 Contact Terminal A1. A2.B1. B2 for the two sets of coil terminal

### TEMPERATURE RISE CURVE



## FEATURES

Suitable for electric forklift, battery cars, tractors, excavators, brick machine, cleaning vehicles, automotive air-conditioning, communication power supply, uninterruptible power supply, power supply switches such as electroplating electronic control system control circuit, has the advantages of small volume, large load capacity, long service life, easy maintenance and other characteristics, welcomed by users. The products in accordance with the standard of the JB2286-78, JB3974-85, YD / 585-92, YD / T512-92 requirements; the plant and related test unit test, meet the standard requirements, the user use for many years, the maximum to meet user needs, quality and reliable.